### **Employment**

The Employment domain evaluates a provider's performance in preparing educators to begin and remain teaching in Tennessee public schools.

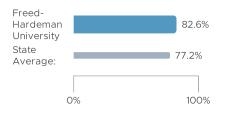
#### **Performance**

## **Exceeds Expectations**

#### What does this mean?

"Does Not Meet Expectations" means the provider received less than 50% of possible points. "Meets Expectations" means the provider received 50-74.9% of possible points. "Exceeds Expectations" means the provider received 75% or more of possible points.

# Rate of First-Year Employment in Tennessee Public Schools



This metric is unscored

#### **Second Year Retention Rate**



#### What does this mean?

The score of **97.2** earned this EPP **9** out of **9** points possible.

#### **Third Year Retention Rate**



State Average: 83.6

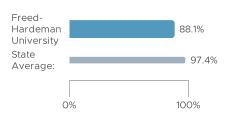
### What does this mean?

The score of **92.4** earned this EPP **6** out of **6** points possible.

### Candidate Assessment

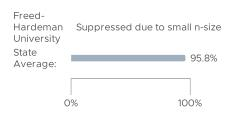
The Candidate Assessment domain evaluates a provider's performance in preparing candidates to pass the pedagogical and content-area assessments required to obtain a Tennessee teaching license.

# Praxis Principles of Learning and Teaching (PLT) Pass Rate



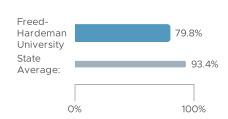
This metric is unscored

#### edTPA Pass Rate



This metric is unscored

# Praxis Subject Assessments Pass Rate



This metric is unscored

Data: 2018-2019

10% response rate - 1 response out of 10

Assignment		Content Knowledge	Service	Reflection	Diversity	Instruction	Responsibility	Communication	Technology		The FHU alum well prepared
Middle School	i -										Neutral
		expectations	expectations	expectations	expectations	expectations	expectations	expectations	expectations	expectations	

Scale: Seriously Deficient -- Does Not Meet District Expectations -- Meets District Expectations -- Exceeds District Expectations -- Highly Competent